
Core Series 10W Hi-Spec CRI 90+ HD LED Tape



High diode density [120 diodes per/m] for flawless appearance and minimal spotting in shallow profile extrusion. High CRI for accurate colour rendering and bold saturated colours. Custom Halcyon diode binning for extremely uniform light appearance and job consistency.

AVAILABLE IN

Standard IP20 3000K Warm White or 4000K Natural **IP67 Exterior / Wet Area** 3000K Warm White or 4000K Natural



DIMENSIONS



Cut Increments

50mm

Tape Width Tape Height Standard: Standard: 10mm 1.4mm IP67: IP67: 12mm 4.8mm

Max Recommended Run Lengths

Single feed: 5m Dual Feed: 5-10m

10m+: Split into 5m increments with invisible joins and use multiple drivers / repeaters for unlimited run lengths.

IP67 Silicon End Cap 14mm (Can be trimmed to fit 12mm Profile)

AVAILABLE IN

TECHNICAL

WATTAGE

LIFESPAN

DRIVER

BEAM ANGLE

WARRANTY

APPLICATION

CRI

INPUT VOLTAGE

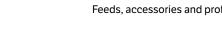
CURRENT DRAW

CODE	COLOUR TEMP	IP RATING	LUMENS
LT10 3K	3000K Warm White	IP20	864lm per/m
LT10 3KX	3000K Warm White	IP67	672lm per/m
LT10 4K	4000K Natural White IP20 864Im per		864lm per/m
LT10 4KX	4000K Natural White	IP67	672lm per/m

Feeds, accessories and profiles on following page.

Not included, specify according to wattage /

Interior and Exterior linear lighting



24V DC

120°

current

10W per m

0.4A per m

CRI 90+ [R9 <86]

5 Year Warranty

50,000 Hours [L70]



ACCESSORIES STANDARD

ACCESSORIES IP67

CODE	DESCRIPTION	
LTF	Pre-soldered feed cable. Please specify length e.g. for a 2.5m feed specify 2.5x LTF	
LTJ	Factory join pre soldered (Specify length)	

CODE	DESCRIPTION	
LTFX	IP67 Pre-soldered feed cable. Please specify length e.g. for a 2.5m feed specify 2.5x LTFX	
LTJX	IP67 Factory join pre soldered (Specify length)	

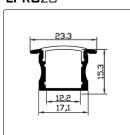
INSTALLATION NOTES

- 1/ Always check LED Tape wattage and current draw is well within the driver parameters, if in doubt increase driver size.
- 2/ All Halcyon LED Tape is supplied complete with 3M Adhesive backing.
- 3/ Our LED tape is tested and QC checked prior to delivery, custom cut lengths are non returnable.
- 4/ LED tape is fragile, take care during transport and installation. Bending or shaping beyond format supplied is to be avoided at all times.

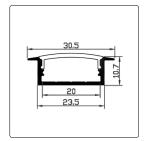
RECOMMENDED PROFILE

LPRO21

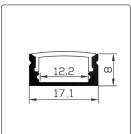
LPR023



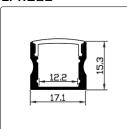
LPRO31



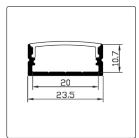
LPR020



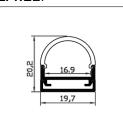
LPRO29



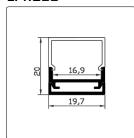
LPR032



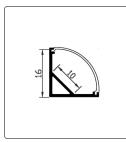
LPRO27



LPR026



LPRO25



LPRO24

